Manifolds - Five Valve

A three or five valve harness manifold for use with orifice meters in natural gas service at pressures to 6000 psiq (414 barq)

General Application

The three-valve manifold is used when the orifice meter is mounted adjacent to the orifice flange and the two process block valves provide convenient closure. The five-valve assembly is for orifice meters remote from the orifice flange union

TECHNICAL DATA

Materials

CS, 316 SS


Seats:

Soft

Connections: Pipe x pipe Instrument: 1/4" NPT Process: 1/4" NPT Pressure (max):

6000 psig (414 barg) **Temperature range (max):**

400°F (204°C)



Features

- Soft seat replaceable valve operates in dirty service with repetitive bubble-tight shutoff.
- Packing below threads prevents lubricant washout, thread corrosion, process contamination and eliminates galling.
- Easily adjustable PTFE packing decreases replacement downtime and increases valve life.
- Dust cover protects stem from lubricant contamination.
- Safety back seating prevents stem blowout or accidental removal and provides a metal-to-metal secondary stem seal while in the fully open position.
- ENC plated 316 SS stem prevents galling or freezing of stem threads. CS valves use a 303 SS stem for 'hard-to-soft' contact, to prevent galling.
- Rolled stem and bonnet threads provide additional strength.
- Mirror stem finish in the packing area provides smooth operation and extends packing life.
- Straight-through flow path means high flow capacity, bi-directional flow and rodding capabilities.
- Metal-to-metal body-to-bonnet seal in constant compression prevents bonnet thread corrosion, eliminates possible tensile breakage and gives a reliable seal point.

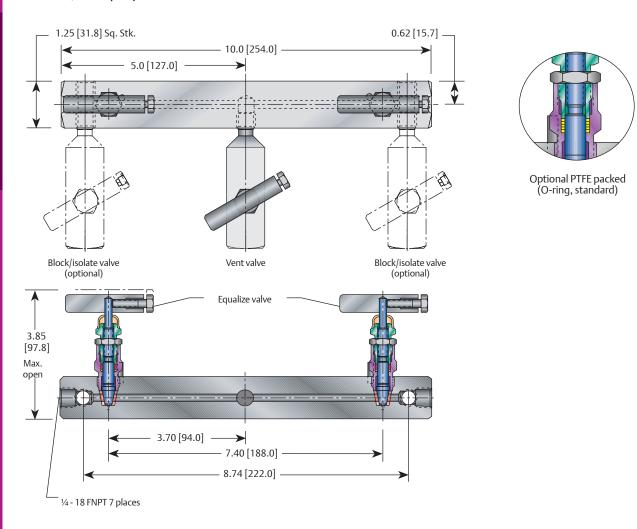


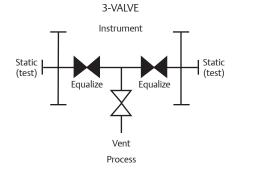
M19 SERIES

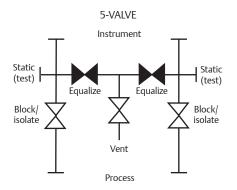
Manifolds - Five Valve

M19 Dimensions

Dimensions, inches (mm)







NOTE

1. Approximate valve weight: 5.5 lb [2.4 kg]. 8.0 lb [3.6 kg] with optional block valves. 0.187-inch [4.8 mm] diameter orifice. Valve Cv 0.83 maximum.



Manifolds - Five Valve

Bonnet Assemblies

The roddable soft-seated bonnet assemblies have a one-piece rotating stem and plug. The stem threads are rolled and lubricated to prevent galling and reduce operating torque. They are available with a FKM O-ring and PTFE back-up ring or a patented PTFE packing gland, which is adjustable in service. A protective dust cap is fitted to contain stem lubricant and prevent the influx of contaminants. All bonnets are assembled with a bonnet locking pin to prevent accidental removal while in service.

Standard Materials

Valve	Body	Bonnet	Stem	Packing	Seat ^[1]
CS ^[2]	A108 CS	A108 CS	A581-303 SS	FKM O-ring with PTFE backup ring	Delrin®
316 SS	A479-316 SS	A476-316 SS	A276-316 SS	FKM O-ring with PTFE backup ring	Delrin [®]
SG ^[3]	A479-316 SS	A479-316 SS	Monel® R405	PTFE	Delrin [®]

Pressure and Temperature Ratings

	·
Seat	Ratings
Delrin [®]	6000 psig at 200°F [414 barg at 93°C]
PEEK	6000 psig at 200°F [414 barg at 93°C]
	2000 psig at 400°F [138 barg at 204°C]
PTFE	1000 psig at 150°F [69 barg at 66°C]
	200 psig at 500°F [14 barg at 260°C]

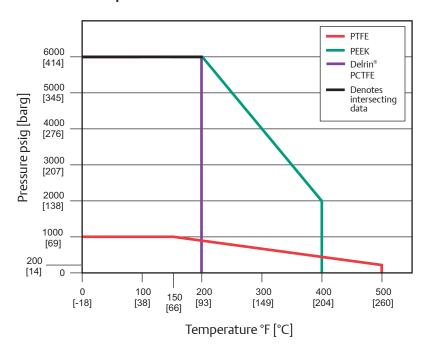
Minimum temperature

Carbon steel:	-20°F [-29°C]
316 SS O-ring seal:	-20°F [-29°C]
316 SS PTFE Packed:	-70°F [-57°C]

NOTES

- 1. PCTFE (Polychlorotrifluoroethylene is exact equivalent of Kel-F®), PEEK and PTFE are available.
- 2. CS is zinc TCP plated to prevent corrosion.
- 3. SG (Sour Gas) Meets the requirements of NACE MRO175/ISO15156 (for chloride conditions <_ 50 mg/l (ppm)) and NACE MRO103-2005.
- 4. Also available with PTFE packing.

Pressure vs. Temperature





M19 SERIES

Manifolds - Five Valve

Selection Guide

M19	C	T	-H1		-SG
BASIC SERIES	MATERIALS OF CONSTRUCTION	CONFIGURATION	VENT VALVE AND BLOCK TYPE	OPTIONS	
M19	c CS, A108	T Three-valve	Н1	CL00	Cleaned for chlorine service
	s SS, A479-316	F Five-valve	Н5	OC00	Cleaned for oxygen service
				HD	Hydrostatic testing (100 percent) (MSS SP-61)
				MS	Monel® stem
				SG	Sour Gas meets the requirements of NACE MR0175/ISO 15156 (for chloride conditions ≤ 50 mg/l (ppm)) and NACE MR0103-2005 (SS only)